


After several years of careful rehabilitation and fastidious conservation, SCAD opened Maison Basse in Fall 2012. An expansive multi-building complex dating to medieval times, Maison Basse now provides the nearly 300 students who visit SCAD Lacoste annually with the opportunity to live and learn in a one-of-a-kind space complete with room for studio classes, seminars, demonstrations and housing. Classes offered at Maison Basse include architecture, art history, painting, historic preservation, landscape design and photography, among others.



BOOK



A BRIEF HISTORY

1—A Brief History

- 2 SCAD Facts
- 4 Accreditation
- 6 Board Members
- 9 Tuition and Financial Assistance
- 11 Faculty and Class Size
- 12 Degrees Offered
- 14 Admission
- 16 Enrollment
- 21 Demographics
- 25 Campus and Residence Life
- 30 Completion and Persistence32 Career and Alumni Success
- SZ Career and Alumni Su
- 35 Facilities

The Savannah College of Art and Design was founded in 1978 by Richard G. Rowan, Paula S. Wallace, Paul E. Poetter and May L. Poetter to provide degree programs not previously available in southeast Georgia and to create a specialized professional art college to attract students from throughout the United States and abroad. The curriculum was established with dual goals of excellent arts education and effective career preparation for students. Today, with degree-granting locations in Atlanta and Savannah, Georgia; and Hong Kong; a study abroad location in Lacoste, France; and online programs offered through SCAD eLearning, SCAD continues to assiduously adhere to these goals.

SCAD was legally incorporated in the state of Georgia Sept. 29, 1978. A Board of Trustees was established, and the search was begun for a competent faculty and an appropriate facility.

In the spring of 1979, SCAD purchased and renovated the Savannah Volunteer Guards Armory to serve as the first classroom and administration building. The historic significance of the 1892 structure was recognized by its nomination for inclusion in the National Register of Historic Places. Named Poetter Hall in honor of two founders, the building remains in active use by SCAD today.

Classes began in September 1979 with 71 students and 11 faculty and staff members. Today, the student body numbers more than 11,000 and the faculty and staff more than 1,800. SCAD's Savannah location encompasses more than 70 facilities, equipped with the latest technology, located throughout the city's historic and Victorian districts.

In 2002, the university concluded an agreement with the Lacoste School of the Arts (France) under which the school donated its historic properties to SCAD. The Lacoste site comprises 18 buildings in a remarkably preserved medieval village in Provence and has been designated by the French government as a national treasure. Lacoste offers varied courses throughout the year that apply to all SCAD areas of study.

In Fall 2003, SCAD eLearning was launched, offering degree programs and certificates completely online under the authority and accreditation of the university. Among other recognitions, SCAD is the first art and design university to receive the Instructional Technology Council's award for Outstanding Distance Education Program and the rank of Excellence in Institution-Wide Online Teaching and Learning from the Sloan Consortium.

In March 2005, SCAD opened a location in Midtown Atlanta, at the center of the fast-paced, major U.S. metropolis. Atlanta offers students access to internships and employment opportunities with major arts organizations and leading companies. In addition to SCAD Atlanta's main building, 1600 Peachtree St., facilities include a digital media center, acclaimed sculpture studio, and the historic lvy Hall cultural arts and writing center.

In August 2005, the Boards of Trustees of the Woodruff Arts Center and SCAD voted to approve an agreement between the Atlanta College of Art and the university. ACA was integrated into SCAD beginning June 2006.

In 2009, the Hong Kong Development Bureau entrusted SCAD with conserving the historic North Kowloon Magistracy Building in Sham Shui Po to become the leading site for the study of digital media and communication arts in Asia. Classes at SCAD Hong Kong, the only university in Hong Kong to focus exclusively on art and design, began Fall 2010. Twenty-one non-local courses of study have been registered with the Hong Kong Education Bureau.

At each location, students are nurtured and motivated by faculty members with extraordinary academic credentials and valuable professional experience. These professors emphasize learning through individual attention in an inspiring university environment. SCAD's innovative curriculum is enhanced by advanced professional-level technology, equipment and learning resources. SCAD offers an exceptional education and unparalleled career preparation. Within nine months of graduation, 88 percent of Spring 2011 alumni contacted using various survey methods were employed and/or pursuing further education.

SCAD FACTS

1 A Brief History

2—SCAD Facts

- 4 Accreditation 6 Board Members
- 9 Tuition and Financial Assistance 11 Faculty and Class Size
- 12 Degrees Offered
- 14 Admission 16 Enrollment
- 21 Demographics
- 25 Campus and Residence Life
- 30 Completion and Persistence
- 32 Career and Alumni Success
- 35 Facilities

Savannah College of Art and Design

342 Bull St.

P.O. Box 3146

Savannah, Georgia 31402-3146

President: Paula Wallace

Founded: 1978

Level: Level III · Bachelor's and master's degrees

Control: Private, nonprofit

Carnegie Classification: Special focus institution; school of art, music and design.

Mission Statement

The Savannah College of Art and Design exists to prepare talented students for professional careers, emphasizing learning through individual attention in a positively oriented university environment.

Academic Year Calendar: Quarter

Colors: Gold and black

Website: www.scad.edu

Degrees Offered

- Bachelor of Arts
- Bachelor of Fine Arts
- Master of Architecture
- Master of Arts
- Master of Arts in Teaching
- Master of Fine Arts
- Master of Urban Design

College Codes

ACT: 0855 IPEDS: 140951 FAFSA: 015022 OPE ID: 02141500 FICE: 021415 SAT: 5631

GRE: 5631

Contact

Main switchboard phone: 912.525.5000 Admission Atlanta: 404.253.2700, 877.722.3285

or scadatl@scad.edu

Admission eLearning: 912.525.5100, 800.869.7223

Admission Hong Kong: 852.2253.8000

or admission_hk@scad.edu

Admission Savannah: 912.525.5100, 800.869.7223

or admission@scad.edu

or admission@scad.edu



ACCREDITATION

- 1 A Brief History
- 2 SCAD Facts

4—Accreditation

- 6 Board Members
- 9 Tuition and Financial Assistance
- 11 Faculty and Class Size
- 12 Degrees Offered
- 14 Admission
- 16 Enrollment
- 21 Demographics
- 25 Campus and Residence Life
- 30 Completion and Persistence
- 32 Career and Alumni Success
- 35 Facilities

Southern Association of Colleges and Schools Commission on Colleges

The Savannah College of Art and Design is accredited by the Southern Association of Colleges and Schools Commission on Colleges to award bachelor's and master's degrees. Contact the Commission on Colleges at 1866 Southern Lane, Decatur, Georgia 30033-4097 or call 404.679.4500 for questions about the accreditation of the Savannah College of Art and Design. The office of institutional effectiveness at SCAD reports substantive changes to SACSCOC according to the Commission's published policies.

National Architectural Accrediting Board

In the United States, most state registration boards require a degree from an accredited professional degree program as a prerequisite for licensure. The National Architectural Accrediting Board (NAAB), which is the sole agency authorized to accredit U.S. professional degree programs in architecture, recognizes three types of degrees: the Bachelor of Architecture, the Master of Architecture, and the Doctor of Architecture. A program may be granted a six-year, three-year, or two-year term of accreditation, depending on the extent of its conformance with established educational standards.

Doctor of Architecture and Master of Architecture degree programs may consist of a preprofessional undergraduate degree and a professional graduate degree that, when earned sequentially, constitute an accredited professional education. However, the preprofessional degree is not, by itself, recognized as an accredited degree.

The Savannah College of Art and Design School of Building Arts offers the following NAAB-accredited degree program: M.Arch. (180 undergraduate credits plus 90 graduate credits). Next accreditation visit: 2013

Council for Interior Design Accreditation

The interior design program leading to the Bachelor of Fine Arts degree is accredited by the Council for Interior Design Accreditation, accredit-id.org, 206 Grandville Ave., Suite 350, Grand Rapids, Michigan 49503-4014.

Georgia Professional Standards Commission

The Master of Arts in Teaching degrees offered by the Savannah College of Art and Design are approved by the Georgia Professional Standards Commission, a body created by the Georgia General Assembly to assume full responsibility for the certification, preparation, and conduct of certified, licensed, or permitted personnel employed in the public schools of the State of Georgia. The Commission is also responsible for the development and administration of teacher certification testing.

South Carolina Commission on Higher Education

The Savannah College of Art and Design is licensed by the South Carolina Commission on Higher Education (1122 Lady St., Suite 300, Columbia, S.C. 29201; telephone number 803.737.2260). Licensure indicates only that minimum standards have been met; it is not an endorsement or guarantee of quality. Licensure is not equivalent to or synonymous with accreditation by an accrediting agency recognized by the U.S. Department of Education.

Hong Kong Council for Accreditation of Academic and Vocational Qualifications

The following SCAD Hong Kong degree programs are accredited by the Hong Kong Council for Accreditation of Academic and Vocational Qualifications (HKCAAVQ) and are recognized on the Hong Kong Qualifications Framework (QF), with a validity period of May 1, 2011 to April 30, 2016:

資 歷 架 構

QF Level 5

Bachelor of Fine Arts in Advertising,
QR Registration Number: 11/001053/5
Bachelor of Fine Arts in Animation,
QR Registration Number: 11/001052/5
Bachelor of Fine Arts in Graphic Design,
QR Registration Number: 11/001054/5
Bachelor of Fine Arts in Illustration,
QR Registration Number: 11/001055/5
Bachelor of Fine Arts in Interactive Design and Game
Development, QR Registration Number: 11/001056/5

Registration Number: 11/001057/5
Bachelor of Fine Arts in Photography,
QR Registration Number: 11/001058/5
Bachelor of Fine Arts in Visual Effects,
QR Registration Number: 11/001059/5

Bachelor of Fine Arts in Motion Media Design, QR

QF Level 6

Master of Arts in Graphic Design,
QR Registration Number: 11/001060/6

Master of Arts in Interactive Design and Game
Development, QR Registration Number: 11/001061/6

Master of Arts in Photography,
QR Registration Number: 11/001062/6

Master of Fine Arts in Graphic Design,
QR Registration Number: 11/001063/6

Master of Fine Arts in Interactive Design and Game
Development, QR Registration Number: 11/001064/6

Master of Fine Arts in Photography,
QR Registration Number: 11/001065/6



BOARD MEMBERS

- 1 A Brief History
- 2 SCAD Facts
- 4 Accreditation

6—Board Members

- 9 Tuition and Financial Assistance
- 11 Faculty and Class Size
- 12 Degrees Offered
- 14 Admission
- 16 Enrollment
- 21 Demographics
- 25 Campus and Residence Life
- 30 Completion and Persistence
- 32 Career and Alumni Success
- 35 Facilities

Board of Trustees

Dr. Taras Danyluk, chair

Physician, Savannah, Georgia

Nancy Herstand

Arts management and fundraising executive,

Miami, Florida

Dr. Chan Lai Wa

Group chairman, Fu Wah International Group, Beijing, People's Republic of China

Dr. Robert (Bob) L. Nardelli

Senior advisor, Cerberus Capital Management, Atlanta, Georgia

Sally Waranch Rajcic

Director and curator, Sarah Bain Gallery, Los Angeles, California

Dr. André Leon Talley

Contributing editor, Vogue, New York City, New York

Alan B. (Albie) Whitaker III

Vice president and financial advisor, Morgan Stanley, Atlanta, Georgia

Board of Visitors

Chris Allen

Former principal, Bessemer Trust, Atlanta, Georgia

Ondine Angarola

Founder and managing partner, LD Investments, Los Angeles, California

Peter Arnell

Chairman and chief creative officer, Arnell Group, New York. New York

Emmanuel Beffy

Director of cultural actions, Pierre Cardin Group; general director, Art Auction Pierre Cardin Rémy le Fur et Associés, Paris and Lacoste, France

J. Veronica Biggins

Managing director, Diversified Search, Atlanta, Georgia

Dr. Tandra L. Cadigan

Physician, Corona Del Mar, California, and Gordes, France

Xernona Clayton

President and CEO of Trumpet Awards Foundation, Inc., Atlanta, Georgia

Rodney Cook Jr.

Founder and CEO, Rodney M. Cook Interests; founder, National Monuments Foundation and Millennium Gate, Atlanta, Georgia

Lucy Cookson

Owner, Thumbelina, Painter, Long Island, New York

Dr. Maxime A. Crener

Former president and dean, International University of Monaco, Monte Carlo

Eleanore L. De Sole

Retired executive, IBM, Hilton Head, South Carolina

John K. Dewberry

Founder, chairman and CEO, Dewberry Capital Corporation, Atlanta, Georgia

John Gilbert (Gil) Donaldson Jr.

Co-managing director, Gerand, Merchant Ivory Productions, Paris, France

Dr. Richard D. Eckburg

Retired executive, United Parcel Service, Savannah, Georgia

BOARD MEMBERS

Board of Visitors continued

Dr. Walter O. Evans

Retired surgeon and medical consultant, Savannah, Georgia

Nancy Herstand

Arts management and fundraising executive, Miami, Florida

James R. Hills

Lead director, Nottingham Spirk, Atlanta, Georgia

Charles A. Hinnant

President and founder, Charkit Chemical Corporation; chairman and owner, Optima Chemical Group; owner, Arran Chemical Company, Ltd.; Rowayton, Connecticut, and Bluffton, South Carolina

James Jacoby

Founder, chairman and CEO, Jacoby Development, Atlanta, Georgia

Dr. Robert S. Jepson Jr.

Chairman and CEO, Jepson, Inc., Savannah, Georgia

John G. Kennedy III

Investment banker, Merrill Lynch, Savannah, Georgia

David Hume Kennerly

Pulitzer Prize-winning photographer and author, Los Angeles, California

Christopher W. Klaus

Founder and CEO, Kaneva, Inc., Atlanta, Georgia

Dr. Herbert V. Kohler Jr.

Chairman of the board, CEO and president, Kohler Co., Kohler, Wisconsin

Dale W. Lang

Retired media executive, Sarasota, Florida, and New York, New York

Dr. Beatrice Larsen

Attorney, London, England, and Saint-Rémy-de-Provence, France

Dr. Richard A. Manoogian

Chairman, director and CEO, Masco Corporation, Taylor, Michigan

Keith W. Mason

Partner, McKenna Long & Aldridge, Atlanta, Georgia

David Talmage McGovern

Retired attorney, Paris, France

Dr. Robert (Bob) L. Nardelli

Senior advisor, Cerberus Capital Management, Atlanta, Georgia

Jedd Novatt

Sculptor, Paris, France

Dr. Ty Pennington

Host, ABC's Extreme Makeover Home Edition, and designer, Venice, California

Brenda Piper

Chief marketing officer, Turner Animation, Young Adults & Kids Media, Atlanta, Georgia

E. Michael Powers

Chairman and CEO, Kennel-Aire, LLC, Savannah, Georgia

Arthur Rollins

Managing director-investments, Merrill Lynch, Atlanta, Georgia

Glen Rollins

Former president and COO, Orkin Inc., Atlanta, Georgia

Hildi Santo Tomás

Former interior designer, TLC's Trading Spaces; photographer, Raleigh, North Carolina, and Paris, France

Arnold Tenenbaum

Retired president, Chatham Steel Corporation, Savannah, Georgia, and Santa Fe, New Mexico

Anita Thomas

Community activist, Atlanta, Georgia

William J. Tyne

Retired managing director, Bessemer Trust, London, England

Deborah Williams

Owner, Armscote Manor; president, Cobweb Designs, Warwickshire, England

Virgil Williams

Chairman, Williams Group International, Inc., Atlanta, Georgia

6 SCAD: 2012-13 FACT BOOK **7** SCAD: 2012-13 FACT BOOK

At SCAD Atlanta, the university's Ivy Hall Cultural Arts and Writing Center continues to serve as a hub for lectures, literary salons and events in connection with the Ivy Hall Writers Series, and as a venue through which to sponsor distinguished visiting scholars-inresidence. Recent notable guests include Paul Tough, Elmore and Peter Leonard, Camille Paglia, Bret Easton Ellis, Margaret Atwood, and Chuck Klosterman.

TUITION AND FINANCIAL ASSISTANCE

Undergraduate

	2012-13	2011-12	2010-11	2009-10	2008-09	2007-08
Tuition	31,905	30,510	29,070	27,765	25,965	24,390
Room	8,220	7,785	7,460	6,700	6,555	6,210
Board	4,770	4,470	4,290	4,080	3,780	3,555
Total	\$44,895	\$42,765	\$40,820	\$38,545	\$36,300	\$34,155

Graduate

	2012-13	2011-12	2010-11	2009-10	2008-09	2007-08
Tuition	32,670	30,960	29,520	28,215	26,415	24,840
Room	8,220	7,785	7,460	6,700	6,555	6,210
Board	4,770	4,470	4,290	4,080	3,780	3,555
Total	\$45,660	\$43,215	\$41,270	\$38,995	\$36,750	\$34,605

Scholarship and Grant Funds Paid

Funds	FY 2012	FY 2011	FY 2010	FY 2009	FY 2008
Federal Grants	10,881,580	10,697,630	8,663,536	5,190,065	4,918,801
State Grants and Scholarships	3,429,287	4,032,812	3,366,766	3,464,509	2,856,540
Institutional Fellowships	12,720,715	11,795,976	8,154,555	6,529,621	6,214,641
Institutional Grants	8,474,662	4,961,820	6,425,725	4,328,689	4,471,395
Institutional Scholarships	55,175,377	50,447,517	42,355,749	36,527,479	33,635,741
Endowed Scholarships	1,011,033	1,201,741	807,122	801,106	542,934
Total	\$91,692,654	\$83 137 496	\$69 773 453	\$56 841 469	\$52,640,052

2 SCAD Facts Each year at its locations around the world, SCAD enriches academic programs with several signature events and experiences, including the Savannah Film Festival, Game Developers eXchange, SCAD deFINE ART and SCAD Style. These dynamic and collaborative experiences showcase the very best of SCAD and also connect students and professors across all disciplines to luminaries in the creative industries. Many celebrated participants, such as comic book legend Stan Lee, who received a Lifetime Achievement Award at the 15th annual Savannah Film Festival in Fall 2012, conduct portfolio reviews, teach master classes and make classroom and studio visits. 10

FACULTY AND CLASS SIZE

Full-time and Part-time Faculty

Fall		2012			2011			2010			2009			2008	
Quarter	М	F	Т	М	F	T	М	F	T	М	F	Т	М	F	Т
Full-time	318	201	519	313	211	524	303	218	521	294	197	491	276	180	456
Part-time	68	70	138	96	104	200	95	104	199	90	77	167	57	54	111
Total	386	271	657	409	315	724	398	322	720	384	274	658	333	234	567

Race/Ethnicity*

Fall Quarter	20	12	20	011	20	10	20	09	2008	
ran duai tei	FT	PT	FT	PT	FT	PT	FT	PT	FT	PT
American Indian or Alaskan Native	3	0	3	0	3	0	2	0	2	0
Asian	38	4	34	8	29	6	26	3	24	3
Black, non-Hispanic	12	7	12	13	12	11	13	7	12	5
Hispanic	11	3	11	5	8	5	6	4	6	2
Multiracial, non-Hispanic	0	0	0	0	0	0	0	1	0	1
Native Hawaiian or other Pacific Islander	0	0	0	0	0	0	0	0	0	0
Non-resident alien	26	1	25	1	29	1	30	4	24	2
Race/ethnicity unknown	2	6	4	7	4	7	7	5	7	4
White, non-Hispanic	427	117	435	166	436	169	407	143	381	94

^{*} Non-resident alien reported separately regardless of race/ethnicity.

Credentials

Fall Quarter		12	20	D11	20	10	20	2009 200		08
Fall Quarter	FT	PT	FT	PT	FT	PT	FT	PT	FT	PT
Faculty with terminal degrees		84	391	129	395	129	356	113	325	85
Percentage of faculty with terminal degrees		61	75	65	76	65	73	68	71	77

Class Size

Number of fall quarter class sections with the following class sizes*:

2-9 students	10-19 students	20-29 students	30-39 students	40-49 students
595	880	350	87	-

^{*}On-ground classes offered in Atlanta, Hong Kong and Savannah.

Faculty-to-student ratio: 1:18

(Based on total number of fall quarter FTE students and FTE faculty where FTE = FT+1/3PT)

DEGREES OFFERED

- 1 A Brief History
- 2 SCAD Facts
- 4 Accreditation
- 6 Board Members
- 9 Tuition and Financial Assistance11 Faculty and Class Size

12—Degrees Offered

- 14 Admission
- 16 Enrollment
- 21 Demographics
- 25 Campus and Residence Life
- 30 Completion and Persistence
- 32 Career and Alumni Success
- 35 Facilities

Atlanta

School	Major	B.A.	B.F.A.	M.Arch.	M.A.	M.F.A.	M.A.T.	M.U.D.
Building Arts	Interior Design		Х		Х			
Communication Arts	Advertising	Χ*	Х		Х	Х		
	Graphic Design	Χ*	Х		Х	Х		
	Illustration	X*	Х		Х	Х		
	Illustration Design				Х			
	Sequential Art	X*	Х			Х		
Digital Media	Animation		Х			Х		
	Interactive Design and Game Development	X**	Х			Х		
	Motion Media Design		Х			Х		
	Television Producing	Х						
	Visual Effects		Х			Х		
Fashion	Fashion		Х		Х	Х		
	Fashion Marketing and Management		Х					
	Luxury and Fashion Management				Х	Х		
Fine Arts	Painting		Х		Х	Х		
	Photography	Х*	Х			Х		
	Printmaking		Х			Х		
	Sculpture		Х		Х	Х		
Liberal Arts	Arts Administration				Х			
	Writing		×			X		

eLearning

School	Major	B.A.	B.F.A.	M.Arch.	M.A.	M.F.A.	M.A.T.	M.U.D.
Building Arts	Historic Preservation				Х			
	Interior Design				Х			
Communication Arts	Historic Preservation							
	Graphic Design	X*	Х		Х	×		
	Illustration				Х			
	Illustration Design				Х			
	Sequential Art	X*						
Design	Design Management				Х			
Digital Media	Interactive Design and Game Development	X**			Х	Х		
	Motion Media Design				Х			
Fine Arts	Painting (limited residency)				Х	Х		
	Photography	X*			Х	Х		
Liberal Arts	Arts Administration				Х			
	Teaching Art/Teaching Drama						Х	

Hong Kong

School	Major	B.A.	B.F.A.	M.Arch.	M.A.	M.F.A.	M.A.T.	M.U.D.
Building Arts	Interior Design		Х					
Communication Arts	Advertising		Х					
	Graphic Design		Х		Х	Х		
	Illustration		Х					
	Sequential Art		Х					
Digital Media	Animation		Х					
	Interactive Design and Game Development		Х		Х	Х		
	Motion Media Design		Х					
	Visual Effects		Х					
Fashion	Fashion		Х					
	Fashion Marketing and Management		Х					
	Luxury and Fashion Management				Х	Х		
Fine Arts	Painting		Х					
	Photography		Х		Х	Х		

DEGREES OFFERED

Savannah

School	Major	B.A.	B.F.A.	M.Arch.	M.A.	M.F.A.	M.A.T.	M.U.D
Building Arts	Architectural History		Х		Х	Х		
	Architecture		Х	X***				
	Furniture Design		Х		Х	Х		
	Historic Preservation		Х		Х	Х		
	Interior Design		Х		Х	Х		
	Urban Design							Х
Communication Arts	Advertising	х*	Х			Х		
	Graphic Design	X*	Х		Х	Х		
	Illustration	X*	Х		Х	Х		
	Illustration Design				Х			
	Sequential Art	X*	Х		Х	Х		
Design	Design for Sustainability				Х			
	Design Management				Х	Х		
	Fibers		Х		Х	Х		
	Industrial Design		Х		Х	Х		
	Jewelry and Objects		Х		Х	Х		
	Service Design		Х			Х		
Digital Media	Animation		Х		Х	Х		
	Interactive Design and Game Development	X**	Х		Х	Х		
	Motion Media Design		Х		Х	Х		
	Sound Design		Х		Х	Х		
	Themed Entertainment Design					Х		
	Visual Effects		Х		Х	Х		
Entertainment Arts	Dramatic Writing		Х			Х		
	Equestrian Studies	Х						
	Film and Television		Х		Х	Х		
	Production Design		Х		Х	Х		
	Performing Arts		Х			Х		
Fashion	Accessory Design		Х		Х	Х		
	Fashion		Х		Х	Х		
	Fashion Marketing and Management		Х					
	Luxury and Fashion Management				Х	Х		
Fine Arts	Painting		Х		Х	Х		
	Photography	X*	Х		Х	Х		
Liberal Arts	Art History		Х		Х			
	Arts Administration				Х			
	Cinema Studies				Х			
	Teaching Art/Teaching Drama						Х	
	Writing		Х			Х		

^{*} B.A. in visual communication with concentration in advertising, graphic design, illustration, photography or sequential art.

12 SCAD: 2012-13 FACT BOOK SCAD: 2012-13 FACT BOOK

^{**} B.A. in digital media with concentration in game development or interactive design.

^{***} Professional M.Arch..

ADMISSION

- 1 A Brief History
- 2 SCAD Facts
- 4 Accreditation
- 6 Board Members
- 9 Tuition and Financial Assistance
- 11 Faculty and Class Size
- 12 Degrees Offered
- 14—Admission
- 16 Enrollment
- 21 Demographics
- 25 Campus and Residence Life
- 30 Completion and Persistence32 Career and Alumni Success
- 35 Facilities

Freshman Admission and Enrollment

Fall Quarter	2012	2011	2010	2009	2008
First-time freshman applicants	8,977	8,536	9,257	8,083	7,193
Accepted applicants	5,535	5,378	5,719	5,491	4,625
Acceptance rate	62%	63%	62%	68%	64%
Total first-time freshman students enrolled	1,794	1,790	1,690	1,678	1,534
Yield rate (enrolled/accepted)	32%	33%	30%	31%	33%

Transfer Admission and Enrollment

Fall Quarter	2012	2011	2010	2009	2008
Transfer applicants	2,829	2,875	3,247	2,953	2,856
Accepted applicants	1,358	1,412	1,460	1,584	1,406
Acceptance rate	48%	49%	45%	54%	49%
Total transfer students enrolled	649	772	727	662	635
Yield rate (enrolled/accepted)	48%	55%	50%	42%	45%

Graduate Admission and Enrollment

Fall Quarter	2012*	2011*	2010*	2009*	2008
Graduate applicants	2,479	2,207	2,826	2,530	2,116
Accepted applicants	1,110	1,017	1,031	1,183	904
Acceptance rate	45%	46%	37%	47%	43%
Total graduate students enrolled	654	656	642	677	488
Yield rate (enrolled/accepted)	59%	65%	62%	57%	54%

^{*}Figures include fifth-year M. Arch. students.

ADMISSION

Test Scores for Freshman Students

SAT Scores: Number of students submitting scores: 1,128 (74%)

Average scores of fall quarter first-time, degree-seeking freshman students who submitted:

	2012	2011	2010	2009	2008
Critical Reading	542	543	547	545	544
Mathematics	523	521	529	528	532
Writing	525	529	530	529	528

Middle 50 percent score range:

	2012	2011	2010	2009	2008
Critical Reading	480-600	480-600	490-610	490-600	480-590
Mathematics	460-580	460-580	470-580	470-590	470-580
Writing	460-590	470-590	470-590	470-580	470-590

ACT Scores: Number of students submitting scores: 715 (47%)

Average score of fall quarter first-time, degree-seeking freshman students who submitted:

2012	2011	2010	2009	2008
23	23	23	23	23

Middle 50 percent score range:

2012	2011	2010	2009	2008
21-27	21-26	20-26	20-26	21-25

High School Grade Point Average

Number of degree-seeking students submitting (required): 1,508

Average GPA of fall quarter first-time, degree-seeking freshman students: 3.46



ENROLLMENT

- 1 A Brief History
- 2 SCAD Facts
- 4 Accreditation
- 6 Board Members
- 9 Tuition and Financial Assistance
- 11 Faculty and Class Size
- 12 Degrees Offered
- 14 Admission 16—Enrollment
- 21 Demographics
- 25 Campus and Residence Life 30 Completion and Persistence
- 32 Career and Alumni Success
- 35 Facilities

Fall Quarter Enrollment by Gender

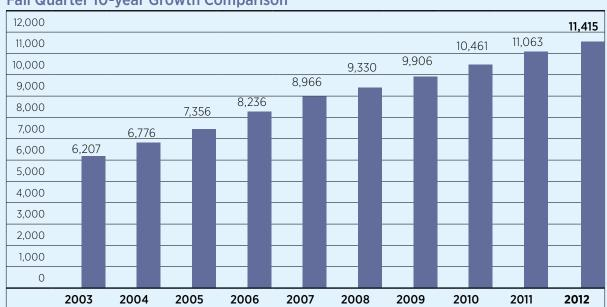
Degree/certificate-seeking, Full-time Students

Fall Overster		2012		2011		2010		2009			2008				
Fall Quarter	М	F	Т	М	F	Т	М	F	Т	М	F	Т	М	F	Т
Freshman	841	1,540	2,381	849	1,591	2,440	816	1,454	2,270	789	1,405	2,194	766	1,191	1,957
Sophomore	693	1,359	2,052	792	1,341	2,133	731	1,261	1,992	688	1,136	1,824	902	1,215	2,117
Junior	688	1,159	1,847	656	1,074	1,730	635	1,000	1,635	792	1,000	1,792	735	852	1,587
Senior	539	887	1,426	521	843	1,364	643	803	1,446	604	740	1,344	640	654	1,294
Graduate	597	933	1,530	649	901	1,550	678	898	1,576	581	830	1,411	521	697	1,218
Total	3,358	5,878	9,236	3,467	5,750	9,217	3,503	5,416	8,919	3,454	5,111	8,565	3,564	4,609	8,173

Degree/certificate-seeking, Part-time Students

Fall Ougston		2012		2011		2010			2009			2008			
Fall Quarter	М	F	Т	М	F	Т	М	F	Т	М	F	Т	М	F	Т
Freshman	55	96	151	43	80	123	41	82	123	26	57	83	32	51	83
Sophomore	102	162	264	57	141	198	55	106	161	56	95	151	58	82	140
Junior	97	195	292	87	181	268	75	132	207	76	123	199	69	100	169
Senior	253	390	643	246	339	585	222	296	518	226	243	469	174	205	379
Graduate	299	402	701	219	345	564	167	240	407	126	178	304	103	147	250
Total	806	1,245	2,051	652	1,086	1,738	560	856	1,416	510	696	1,206	436	585	1,021

Fall Quarter 10-year Growth Comparison*



^{*}Overall enrollment reported, including both degree-seeking and nondegree-seeking students.

ENROLLMENT

Fall Quarter Enrollment by Major*

Major	20	12	20	D11	20	10	2009		2008	
Hajoi	UG	GR	UG	GR	UG	GR	UG	GR	UG	GR
Accessory Design ³	52	6	46	4	35	6	14	6	3	1
Advertising ** a	254	36	272	30	249	46	246	54	234	41
Animation **	648	167	602	138	557	131	519	96	502	91
Architectural History	8	9	6	11	4	11	4	9	4	10
Architecture	293	126	317	141	336	152	346	158	331	102
Art History	37	11	36	15	41	8	54	6	64	14
Arts Administration 1^	-	153	-	131	-	114	-	83	-	44
Cinema Studies [^]	-	12	-	16	-	14	-	6	-	7
Commercial Photography ^	-	-	-	-	-	9	-	4	-	10
Design for Sustainability 4^	-	9	-	11	-	9	-	3	-	_
Design Management ^{2\$}	-	109	_	67	_	48	_	27	_	13
Digital Media ^{2#}	55	-	37	_	31	_	36	_	13	_
Digital Photography ^	-	-	-	9	-	23	-	32	-	34
Documentary Photography ^	-	-	_		_	1	_	2	_	3
Dramatic Writing ²	48	19	40	15	42	15	43	9	20	<u>5</u>
Equestrian Studies 4#	21	-	15	-	9	-	2		-	-
Fashion	475	45	491	35	<u></u>	32	498	35	526	36
Fashion Marketing and Management ³⁻	345	-	294	-	221	-	132		9	
Fibers	173	13	158	21	153	15	130	17	127	18
Film and Television **	407	116	397	119	419	106	433	83	475	70
Furniture Design d	45	23	39	24	41	26	34	16	38	11
Graphic Design **	682	210	670	206	618	214	554	219	531	22
Historic Preservation	31	75	44	83	51	75	51	78	58	4
Illustration **	501	98	514	82	466	73 74	404	67	375	- 6
Illustration Design ^	-	6	-	11	-	12	-	24	-	19
Industrial Design	308	85	298	73	261	71	269	<u>24</u> 	251	4.
-								75		58
Interactive Design and Game Development	296	103	311	104	273	98 2	246		245	20
International Preservation 4^		-	- 207		-		-	171	- 20.4	-
Interior Design	284	88	283	112	290	120	289	131	294	98
Jewelry and Objects ^e	71	17	98	12	86	13	74	13	75	13
Luxury and Fashion Management 3\$	-	77	-	59	-	35	-	17	-	
Motion Media Design ^b	131	82	126	70	114	71	134	74	119	7
Painting **	147	91	160	92	174	86	179	61	186	6
Performing Arts	128	29	129	26	126	20	117	13	104	2.
Photography **	469	124	445	121	476	93	443	62	446	6
Printmaking **	15	10	18	11	18	9	16	6	14	- 6
Production Design	103	13	100	11	96	12	82	5	77	4
Sculpture **	30	23	25	17	26	10	32	8	28	9
Sequential Art **	360	52	345	48	332	47	320	42	300	4
Service Design ⁴	18	4	5	-	11	-	1	-	-	
Sound Design	151	36	146	26	128	19	142	20	147	2
Teaching Art/Teaching Drama ²⁸	-	3	-	21	-	17	-	12	-	12
Television Producing 3#	54	-	48	-	30	-	10		_	-
Themed Entertainment Design ^{6@}	-	2	-	-	-	-	-	-	-	-
Urban Design!	-	23	-	16	-	18	-	11	-	16
Visual Communication 1#	228	-	193	-	144	_	132	-	104	-
Visual Effects	184	76	162	72	147	53	140	51	148	43
Writing 1c	103	50	85	51	60	48	46	31	33	16

^{*} First major reported.

16 17 SCAD: 2012-13 FACT BOOK SCAD: 2012-13 FACT BOOK

¹ New major 2006, ² New major 2007, ³ New major 2008, ⁴ New major 2009, ⁵ New major 2010, ⁶ New major 2012

[#]B.A. only, ~B.F.A. only, ^M.A. only, @M.F.A. only, \$M.A. and M.F.A. only, ¹ M.U.D. or M.ARCH only, ⁸ M.A.T. only

^{**} In 2006, Atlanta College of Art merged with SCAD and those students were recorded with current SCAD programs.

^a In 2009, advertising design was renamed "advertising."

^b In 2009, broadcast design and motion graphics was renamed "motion media design."

^c In 2007, contemporary writing was renamed "professional writing" and in 2009, was renamed "writing."

^d In 2011, furniture was renamed "furniture design."

^e In 2011, metals and jewelry was renamed "jewelry and objects."

ENROLLMENT

Most Highly Enrolled Majors

18

	Major	Count	Percent of Student Body
Fall 2012	Graphic Design	892	7.81
	Animation	815	7.14
	Illustration	599	5.25
	Photography	593	5.19
	Film and Television	522	4.57
Fall 2011	Graphic Design	876	7.92
	Animation	740	6.69
	Illustration	596	5.39
	Photography	566	5.12
	Fashion	526	4.75
Fall 2010	Graphic Design	832	7.95
	Animation	688	6.58
	Photography	569	5.44
	Fashion	547	5.23
	Illustration	540	5.16
Fall 2009	Graphic Design	773	7.80
	Animation	615	6.21
	Fashion	533	5.38
	Film and Television	516	5.21
	Photography	505	5.09
Fall 2008	Graphic Design	753	8.07
	Animation	593	6.36
	Fashion	562	6.02
	Film and Television	545	5.84
	Photography	515	5.52

ENROLLMENT

Fall Quarter Enrollment by Minor*

Minor Program	2012	2011	2010	2009	2008
Accessory Design Advertising ^a	43 125	55	47 88	49 74	50 70
Advertising • Advertising Copywriting 6	125	97 1	- 88	- 74	- 70
Advertising Copywriting • Animation	64	 59	65	63	72
Architectural History	20	31	23	13	15
Architectural History Architecture	15	19	28	21	23
	48	19 55	<u>28</u> 35	<u>21</u> 32	25 36
Art History					
Arts and Entertainment Management 4b	17	18	14	11	-
Book Arts 5	2	3	- 1	-	-
British-American Studies ¹	1	1		-	-
Business Management and Entrepreneurship	116	101	80	75	75
Ceramic Arts	11	17	20	11	9
Character Technical Direction 5	16	8		-	
Cinema Studies ³	45	36	13	5	
Computer Art	-		-	1	1
Concept Art for Games ³	107	109	84	46	2
Creative Writing	130	108	112	76	57
Cultural Landscape	3	2	1	-	2
Dance	19	21	14	16	13
Decorative Arts	-	_	1	-	1
Design for Sustainability ⁴	41	49	29	-	-
Drawing	52	45	39	30	29
Electronic Design	4	9	15	11	9
Equestrian Studies ³	7	7	5	6	-
Exhibition Design	6	7	5	7	7
Fashion	60	71	67	67	42
Fashion Marketing and Management ⁴	61	71	38	-	
Fibers	54	41	24	30	29
Film and Television	71	70	62	59	63
Furniture Design ^e	23	27	26	19	15
Graphic Design	123	131	125	130	99
Historic Preservation	123	7	6	8	9
Illustration	69	64	60	52	53
	18	12	18	6	4
Industrial Design					
Interaction Design	15	11	7	10	6
Interactive Design and Game Development	29	28	25	31	44
Interior Design	29	18	26	29	21
Jewelry and Objects ^f	16	18	26	15	13
Marine Design	13	19	11	10	18
Menswear Design ³	15	12	11	7	-
Motion Media Design ^c	50	36	38	15	13
Museum Studies	7	11	10	17	15
Music Composition ⁶	34	_	-	-	-
New Media Art	2	3	3	4	3
Painting	37	45	52	66	76
Performing Arts	37	28	21	20	15
Photography	125	132	120	98	80
Portrait Arts ²	1	28	8	7	-
Previsualization ⁷	-	-	-	-	_
Printmaking	63	63	49	52	45
Production Design	13	13	16	7	11
Scientific Illustration ³	16	16	12	10	-
Sculpture	43	36	29	22	25
Sequential Art	85	61	69	58	64
Service Design ⁴	9	4	3	-	-
Sound Design	40	40	27	37	33
Storyboarding	97	83		57 54	<u>53</u>
	44				
Technical Direction		30	36	39	31
Themed Entertainment Design ⁷	8	-	-	-	- 1C
	7	8	6	4	16
Urban Design		10		10	
Urban Design Visual Effects Vocal Performance ^a	58 29	48 25	51 20	40 21	42 22

^{*} First minor reported

¹ New minor 2006; ² New minor 2007; ³ New minor 2008; ⁴ New "motion media design."

^a In 2009, advertising design was renamed "advertising."

^e In 2011, furniture was renamed "furniture design."

^f In 2011, metals and jewelry was renamed "jewelry and objects." entertainment management."

^c In 2009, broadcast design and motion graphics was renamed

minor 2009; ⁵ New minor 2010; ⁶ New minor 2011; ⁷ New minor 2012 d In 2009, music performance was renamed "vocal performance."

SCAD: 2012-13 FACT BOOK 19 SCAD: 2012-13 FACT BOOK



DEMOGRAPHICS

Race/Ethnicity*

<u> </u>										
First-time, Full-time,	20	12	20)11	20	10	20	09	20	80
Degree-seeking Freshmen	No.	%								
American Indian/Alaskan Native	5	0.28	15	0.85	5	0.30	5	0.30	0	0.00
Asian	131	7.44	103	5.82	74	4.44	12	0.74	12	0.82
Black, non-Hispanic	203	11.53	204	11.52	162	9.73	40	2.46	32	2.17
Hispanic	133	7.55	144	8.13	82	4.92	42	2.58	21	1.43
Multiracial, non-Hispanic	0	0.00	4	0.23	9	0.54	0	0.00	0	0.00
Native Hawaiian or other Pacific Islander	4	0.23	8	0.45	2	0.12	4	0.25	1	0.06
Non-resident alien	206	11.70	183	10.33	150	9.01	123	7.55	128	8.69
Race/ethnicity unknown	51	2.90	64	3.61	255	15.32	1,059	65.05	1,050	71.28
White, non-Hispanic	1,028	58.38	1,046	59.06	926	55.62	343	21.07	229	15.55
Total	1,761		1,771		1,665		1,628		1,473	

Full time Undergraduate	20	12	20	11	20	10	200	09	200	08
Full-time Undergraduate -	No.	%								
American Indian/Alaskan Native	35	0.45	41	0.53	23	0.31	19	0.26	17	0.24
Asian	432	5.57	311	4.04	178	2.42	99	1.38	123	1.76
Black, non-Hispanic	674	8.69	577	7.49	396	5.37	219	3.05	276	3.95
Hispanic	509	6.56	397	5.16	246	3.34	185	2.57	197	2.82
Multiracial, non-Hispanic	15	0.19	19	0.25	17	0.23	3	0.04	4	0.05
Native Hawaiian or other Pacific Islander	20	0.26	19	0.25	11	0.15	7	0.10	2	0.03
Non-resident alien	956	12.33	849	11.02	740	10.04	677	9.41	611	8.74
Race/ethnicity unknown	1,139	14.69	2,100	27.27	3,234	43.88	4,174	58.04	3,627	51.87
White, non-Hispanic	3,974	51.25	3,388	43.99	2,525	34.26	1,809	25.15	2,136	30.54
Total	7,754		7,701		7,370		7,192		6,993	

Full-time Graduate -	20	12	20	11	20	10	20	09	20	80
	No.	%								
American Indian/Alaskan Native	7	0.46	8	0.52	7	0.44	4	0.28	5	0.39
Asian	45	2.94	36	2.32	21	1.33	8	0.57	17	1.34
Black, non-Hispanic	145	9.47	132	8.51	97	6.16	56	3.96	56	4.43
Hispanic	64	4.18	63	4.06	40	2.54	25	1.77	25	1.98
Multiracial, non-Hispanic	1	0.07	6	0.39	9	0.57	0	0.00	0	0.00
Native Hawaiian or other Pacific Islander	3	0.20	2	0.13	2	0.13	0	0.00	0	0.00
Non-resident alien	516	33.70	431	27.79	365	23.16	326	23.07	309	24.43
Race/ethnicity unknown	106	6.92	217	13.99	489	31.03	741	52.44	585	46.24
White, non-Hispanic	644	42.06	656	42.30	546	34.64	253	17.91	268	21.19
Total	1,531		1,551		1,576		1,413		1,265	

 $^{^{\}ast}$ Non-resident alien reported separately regardless of race/ethnicity.

Fall 2012 Student Age (Average and range)

Fall Quarter	2012	2011	2010	2009	2008
First-time, degree-seeking freshmen	18, 16-34	18, 16-24	18, 16-24	18, 16-47	19, 17-26
Undergraduate	21, 16-71	21, 16-70	21, 16-70	21, 16-66	22, 17-69
Graduate	29, 18-64	28, 21-66	28, 20-66	29, 20-68	30, 21-68
Full-time	22, 16-64	21, 16-66	22, 16-66	22, 17-68	23, 17-68
Part-time	27, 17-71	26, 16-70	27, 16-70	26, 16-66	28, 17-69
All students	23, 16-71	22, 16-70	22, 16-70	22, 16-68	23, 17-69

Fall 2012 U.S. Students

Number and percentage whose permanent residence is outside the state of Georgia:

Fall Quarter	201	2	201	11	2010		2009		2008	
Fall Quarter	No.	%								
First-time, degree-seeking freshmen	1,184	78	1,269	81	1,204	80	1,199	79	1,074	80
Undergraduate, degree-seeking	6,059	77	6,017	77	5,768	77	5,638	78	5,421	78
Graduate, degree-seeking	1,187	74	1,173	73	1,121	73	981	75	846	76

Top 10 states of original permanent residence of fall quarter student body:

Rank	2011		2011		2010)	2009	1	2008	
1	Georgia	2,243	Georgia	2,287	Georgia	2,242	Georgia	2,094	Georgia	1,889
2	Florida	909	Florida	897	Florida	821	Florida	780	Florida	749
3	Texas	553	Texas	542	Texas	502	Texas	487	N. Carolina	457
4	N. Carolina	533	N. Carolina	511	N. Carolina	500	N. Carolina	486	Texas	427
5	New York	405	New York	420	New York	387	Virginia	417	Virginia	411
6	S. Carolina	387	S. Carolina	393	S. Carolina	374	S. Carolina	370	New York	369
7	Virginia	370	Virginia	371	Virginia	364	New York	365	S. Carolina	338
8	Maryland	339	Maryland	332	Maryland	320	Ohio	297	Maryland	291
9	Pennsylvania	304	Ohio	302	Ohio	306	New Jersey	294	New Jersey	291
10	New Jersey	284	New Jersey	292	Pennsylvania	297	Maryland	289	Ohio	281

Fall 2012 Non-U.S. Students

Percentage of non-U.S. students:

Fall Quarter	2012	2011	2010	2009	2008
First-time, degree-seeking, freshmen	16	12	11	8	7
Undergraduate, degree-seeking	14	11	10	9	8
Graduate, degree-seeking	28	23	22	19	20

Number of countries represented in the student body:

Fall 2012	Fall 2011	Fall 2010	Fall 2009	Fall 2008
111	105	97	94	96

Top 10 countries of nation of citizenship of fall quarter student body:

Rank	2012		2011		2010		2009		2008	
1	China	407	China	275	China	187	S. Korea	132	S. Korea	120
2	Hong Kong	223	S. Korea	175	S. Korea	178	China	116	Taiwan	105
3	S. Korea	176	Hong Kong	134	Taiwan	86	Taiwan	97	China	71
4	India	85	Taiwan	82	India	72	India	66	India	56
5	Taiwan	76	India	67	Hong Kong	64	Mexico	37	Mexico	31
6	Venezuela	57	Venezuela	50	Colombia	41	United Kingdom	36	United Kingdom	29
7	Colombia	55	Colombia	48	Mexico	38	Colombia	29	Colombia	29
8	Mexico	52	Canada	42	United Kingdom	37	Canada	28	The Bahamas	27
9	Ecuador	45	Mexico	41	Canada	36	Venezuela	27	Canada	22
10	Canada	42	Ecuador	35	Thailand	35	Thailand	22	Thailand	20

DEMOGRAPHICS

Fall 2012 Non-U.S. Enrollment by Country

Region	Country	UG	GR	Total
Africa	Botswana	-	1	1
	Cameroon	-	1	1
	Congo	11	-	1
	Cote d'Ivoire	11	-	1
	_Egypt	1	5	6
	Ghana	3	1	4
	Kenya	3	-	3
	_ Libya	-	2	2
	Mauritania	1	-	1
	Morocco	11	1	2
	Mozambique	1	-	1
	_ Niger	1	-	1
	_ Nigeria	8	4	12
	South Africa	8	-	8
	Tanzania	1	-	1
	Uganda	1	-	1
	Zimbabwe	2	-	2
	Total	33	15	48
Asia	Bangladesh	-	1	1
	Bahrain	3	-	3
	Burma (Myanmar)	2	-	2
	China	114	293	407
	Hong Kong	219	4	223
	_ India	36	49	85
	Indonesia	13	3	16
	_ Iran	2	18	20
	_ Israel	2	2	4
	_ Japan	11	3	14
	Jordan	2	5	7
	Laos	1	-	1
	Malaysia	6	1	7
	Mongolia	-	1	1
	Nepal	2	1	3
	Pakistan	3	5	8
	Philippines	16	2	18
	Qatar	1	-	1
	Saudi Arabia	12	20	32
	Singapore	22	6	28
	South Korea	136	40	176
	Sri Lanka	1	-	1
	Syrian Arab Republic	-	3	3
	_Taiwan	34	42	76
	_Thailand	16	13	29
	Turkmenistan	1	-	1
	Vietnam	19	5	24
	Yemen	1	-	1
	Total	675	517	1192
North	Bermuda	11	-	11
America	Canada	32	10	42
	Total	43	10	53
Oceania	Australia	7	1	8
	New Zealand	3	-	3
	Papua New Guinea	1	-	1
	Total	11	1	12

Region	Country	UG	GR	Total
Europe	Armenia	-	1	1
	Austria	2	-	2
	Belgium	2	1	3
	Bulgaria	1	3	4
	Croatia	2	-	2
	Cyprus	1	-	1
	Denmark	2	-	2
	Estonia	1	-	1
	Finland	1	-	1
	France	15	1	16
	Georgia	1	-	1
	Germany	7	2	9
	Greece	1	3	4
	Hungary	2	1	3
	Iceland	1	_	1
	Ireland	4		4
	Italy	6	2	8
	Latvia	2		2
	Macedonia		1	1
	Montenegro		1	1
		2		2
	Netherlands			
	Norway	3	-	3
	Portugal	-	1	1_
	Romania	2	1	3
	Russian Federation	7	2	9
	_ Serbia	1	1	2
	Spain	10	1	11
	Sweden	5	2	7
	Switzerland	9	1	10
	Turkey	5	4	9
	Ukraine	1	-	1
	011141110			
	United Kingdom	30	1	31
			1 -	31 1
	United Kingdom	30	1 - 30	-
Latin America	United Kingdom Yugoslavia Total	30 1	-	1
Latin America	United Kingdom Yugoslavia Total Antigua and Barbuda	30 1 127	- 30 -	1 157 1
and the	United Kingdom Yugoslavia Total Antigua and Barbuda Argentina	30 1 127 1 5	- 30	1 157 1 5
	United Kingdom Yugoslavia Total Antigua and Barbuda Argentina Aruba	30 1 127 1 5	- 30 - -	1 157 1 5
and the	United Kingdom Yugoslavia Total Antigua and Barbuda Argentina Aruba Bahamas	30 1 127 1 5 1 15	- 30 - - - 2	1 157 1 5 1 17
and the	United Kingdom Yugoslavia Total Antigua and Barbuda Argentina Aruba Bahamas Barbados	30 1 127 1 5 1 15 4	- 30 - - - 2	1 157 1 5 1 17 4
and the	United Kingdom Yugoslavia Total Antigua and Barbuda Argentina Aruba Bahamas Barbados Bolivia	30 1 127 1 5 1 15 4 3	- 30 - - - - 2 -	1 157 1 5 1 17 4 3
and the	United Kingdom Yugoslavia Total Antigua and Barbuda Argentina Aruba Bahamas Barbados Bolivia Brazil	30 1 127 1 5 1 15 4 3 24	- 30 - - - 2 - - 3	1 157 1 5 1 17 4 3 27
and the	United Kingdom Yugoslavia Total Antigua and Barbuda Argentina Aruba Bahamas Barbados Bolivia Brazil Cayman Islands	30 1 127 1 5 1 15 4 3 24	- 30 - - - 2 - - - 3	1 157 1 5 1 17 4 3 27 4
and the	United Kingdom Yugoslavia Total Antigua and Barbuda Argentina Aruba Bahamas Barbados Bolivia Brazil Cayman Islands Chile	30 1 127 1 5 1 15 4 3 24 4	- 30 - - - 2 - - 3 -	1 157 1 5 1 17 4 3 27 4 2
and the	United Kingdom Yugoslavia Total Antigua and Barbuda Argentina Aruba Bahamas Barbados Bolivia Brazil Cayman Islands Chile Colombia	30 1 127 1 5 1 15 4 3 24 4 1	- 30 - - - 2 - - 3 - 1	1 157 1 5 1 17 4 3 27 4 2 55
and the	United Kingdom Yugoslavia Total Antigua and Barbuda Argentina Aruba Bahamas Barbados Bolivia Brazil Cayman Islands Chile Colombia Costa Rica	30 1 127 1 5 1 15 4 3 24 4 1 44 15	- 30 - - - 2 - - 3 - 1 11	1 157 1 5 1 17 4 3 27 4 2 55 15
and the	United Kingdom Yugoslavia Total Antigua and Barbuda Argentina Aruba Bahamas Barbados Bolivia Brazil Cayman Islands Chile Colombia Costa Rica Dominican Republic	30 1 127 1 5 1 15 4 3 24 4 1 1 44 15 7	- 30 - - - 2 - - 3 - 1 11	1 157 1 5 1 17 4 3 27 4 2 55 15 7
and the	United Kingdom Yugoslavia Total Antigua and Barbuda Argentina Aruba Bahamas Barbados Bolivia Brazil Cayman Islands Chile Colombia Costa Rica Dominican Republic Ecuador	30 1 127 1 5 1 15 4 3 24 4 1 44 15 7 43	- 30 - - - 2 - - 3 - 1 11 - - 2	1 157 1 5 1 17 4 3 27 4 2 55 15 7
and the	United Kingdom Yugoslavia Total Antigua and Barbuda Argentina Aruba Bahamas Barbados Bolivia Brazil Cayman Islands Chile Colombia Costa Rica Dominican Republic Ecuador El Salvador	30 1 127 1 5 1 15 4 3 24 4 1 44 15 7 43 13	- 30 - - - 2 - - 3 - 1 11	1 157 1 5 1 17 4 3 27 4 2 55 15 7 45
and the	United Kingdom Yugoslavia Total Antigua and Barbuda Argentina Aruba Bahamas Barbados Bolivia Brazil Cayman Islands Chile Colombia Costa Rica Dominican Republic Ecuador El Salvador Grenada	30 1 127 1 5 1 15 4 3 24 4 1 44 15 7 43 13 1	- 30 - - - 2 - - 3 - 1 11 - - - - - - - -	1 157 1 5 1 17 4 3 27 4 2 55 15 7 45 13
and the	United Kingdom Yugoslavia Total Antigua and Barbuda Argentina Aruba Bahamas Barbados Bolivia Brazil Cayman Islands Chile Colombia Costa Rica Dominican Republic Ecuador El Salvador	30 1 127 1 5 1 15 4 3 24 4 1 44 15 7 43 13 1	- 30 - - - 2 - - 3 - 1 11 - - - - 2 - - -	1 157 1 5 1 17 4 3 27 4 2 55 15 7 45 13 1 16
and the	United Kingdom Yugoslavia Total Antigua and Barbuda Argentina Aruba Bahamas Barbados Bolivia Brazil Cayman Islands Chile Colombia Costa Rica Dominican Republic Ecuador El Salvador Grenada	30 1 127 1 5 1 15 4 3 24 4 1 44 15 7 43 13 1	- 30 - - - 2 - - 3 - 1 11 - - - 2 - - - 3 - - - - - - - - - - - -	1 157 1 5 1 17 4 3 27 4 2 55 15 7 45 13
and the	United Kingdom Yugoslavia Total Antigua and Barbuda Argentina Aruba Bahamas Barbados Bolivia Brazil Cayman Islands Chile Colombia Costa Rica Dominican Republic Ecuador El Salvador Grenada Guatemala	30 1 127 1 5 1 15 4 3 24 4 1 44 15 7 43 13 1	- 30 - - 2 - - 3 - 1 11 - - - 2 - - 3 - - 3	1 157 1 5 1 17 4 3 27 4 2 55 15 7 45 13 1 16
and the	United Kingdom Yugoslavia Total Antigua and Barbuda Argentina Aruba Bahamas Barbados Bolivia Brazil Cayman Islands Chile Colombia Costa Rica Dominican Republic Ecuador El Salvador Grenada Guatemala Honduras	30 1 127 1 5 1 15 4 3 24 4 1 15 7 43 13 1 13 21	- 30 - - - 2 - - 3 - 1 11 - - - 2 - - - 3 - - - - - - - - - - - -	1 157 1 5 1 17 4 3 27 4 2 55 15 7 45 13 1 16 25
and the	United Kingdom Yugoslavia Total Antigua and Barbuda Argentina Aruba Bahamas Barbados Bolivia Brazil Cayman Islands Chile Colombia Costa Rica Dominican Republic Ecuador El Salvador Grenada Guatemala Honduras Jamaica	30 1 127 1 5 1 15 4 3 24 4 1 44 15 7 43 13 1 13 21 8	- 30 - - - 2 - - 3 - 1 11 - - - - - - - - - - - - -	1 157 1 5 1 17 4 3 27 4 2 55 15 7 45 13 1 16 25 10
and the	United Kingdom Yugoslavia Total Antigua and Barbuda Argentina Aruba Bahamas Barbados Bolivia Brazil Cayman Islands Chile Colombia Costa Rica Dominican Republic Ecuador El Salvador Grenada Guatemala Honduras Jamaica Mexico	30 1 127 1 5 1 15 4 3 24 4 1 44 15 7 43 13 1 13 21 8 39 1	- 30 - - - 2 - - 3 - 1 11 - - - - 3 - - - 3 - - - -	1 157 1 5 1 17 4 3 27 4 2 55 15 7 45 13 1 16 25 10 52
and the	United Kingdom Yugoslavia Total Antigua and Barbuda Argentina Aruba Bahamas Barbados Bolivia Brazil Cayman Islands Chile Colombia Costa Rica Dominican Republic Ecuador El Salvador Grenada Guatemala Honduras Jamaica Mexico Netherlands Antilles	30 1 127 1 5 1 15 4 3 24 4 1 15 7 43 13 1 13 21 8 39	- 30 - - - 2 - - 3 - 1 11 - - - - 3 - - - - 3 - - - -	1 157 1 5 1 17 4 3 27 4 2 55 15 7 45 13 1 16 25 10 52 1
and the	United Kingdom Yugoslavia Total Antigua and Barbuda Argentina Aruba Bahamas Barbados Bolivia Brazil Cayman Islands Chile Colombia Costa Rica Dominican Republic Ecuador El Salvador Grenada Guatemala Honduras Jamaica Mexico Netherlands Antilles Nicaragua Panama	30 1 127 1 5 1 15 4 3 24 4 1 44 15 7 43 13 1 13 21 8 39 1	- 30 - - - 2 - - 3 - 1 11 - - - - 3 - - - 3 - - - -	1 157 1 5 1 17 4 3 27 4 2 55 15 7 45 13 1 16 25 10 52 1
and the	United Kingdom Yugoslavia Total Antigua and Barbuda Argentina Aruba Bahamas Barbados Bolivia Brazil Cayman Islands Chile Colombia Costa Rica Dominican Republic Ecuador El Salvador Grenada Guatemala Honduras Jamaica Mexico Netherlands Antilles Nicaragua Panama Paraguay	30 1 127 1 5 1 15 4 3 24 4 1 44 15 7 43 13 21 8 39 1 3 7	- 30 - - - 2 - - 3 - 1 11 - - - - 3 - - - - 3 - - - -	1 157 1 5 1 17 4 3 27 4 2 55 15 7 45 13 1 16 25 10 52 1 1 3 9 9
and the	United Kingdom Yugoslavia Total Antigua and Barbuda Argentina Aruba Bahamas Barbados Bolivia Brazil Cayman Islands Chile Colombia Costa Rica Dominican Republic Ecuador El Salvador Grenada Guatemala Honduras Jamaica Mexico Netherlands Antilles Nicaragua Panama Paraguay Peru	30 1 127 1 5 1 15 4 3 24 4 1 44 15 7 43 13 21 8 39 1 3 7 1 6	- 30 - - - 2 - - 3 - 1 11 - - - - 3 - - - 3 - - - -	1 157 1 5 1 17 4 3 27 4 2 55 15 7 45 13 1 16 25 10 52 1 1 3 9 9
and the	United Kingdom Yugoslavia Total Antigua and Barbuda Argentina Aruba Bahamas Barbados Bolivia Brazil Cayman Islands Chile Colombia Costa Rica Dominican Republic Ecuador El Salvador Grenada Guatemala Honduras Jamaica Mexico Netherlands Antilles Nicaragua Panama Paraguay Peru Suriname	30 1 127 1 5 1 15 4 3 24 4 1 44 15 7 43 13 1 13 21 8 39 1 3 7 1 6 2	- 30 - - - 2 - - 3 - 1 11 - - - 2 - - 3 - - 3 - - - 3 4 4 2 1 1 1 1 1 1 1 1 1 1 1 1 1 1 1 1 1	1 157 1 5 1 17 4 3 27 4 2 55 15 7 45 13 1 16 25 10 52 1 1 3 9 1 1 6 6 2 1 1 1 1 1 1 1 1 1 1 1 1 1 1 1
and the	United Kingdom Yugoslavia Total Antigua and Barbuda Argentina Aruba Bahamas Barbados Bolivia Brazil Cayman Islands Chile Colombia Costa Rica Dominican Republic Ecuador El Salvador Grenada Guatemala Honduras Jamaica Mexico Netherlands Antilles Nicaragua Panama Paraguay Peru Suriname Trinidad and Tobago	30 1 127 1 5 1 15 4 3 24 4 1 44 15 7 43 13 21 8 39 1 3 7 1 6 2 1 1 1 1 1 1 1 1 1 1 1 1 1	- 30 - - - 2 - - 3 - 1 11 - - - - 3 - - - 3 - - - -	1 157 1 5 1 17 4 3 27 4 2 55 15 7 45 13 1 16 25 10 52 1 1 3 9 1 6 6 2 2
and the	United Kingdom Yugoslavia Total Antigua and Barbuda Argentina Aruba Bahamas Barbados Bolivia Brazil Cayman Islands Chile Colombia Costa Rica Dominican Republic Ecuador El Salvador Grenada Guatemala Honduras Jamaica Mexico Netherlands Antilles Nicaragua Panama Paraguay Peru Suriname	30 1 127 1 5 1 15 4 3 24 4 1 44 15 7 43 13 1 13 21 8 39 1 3 7 1 6 2	- 30 - - - 2 - - 3 - 1 11 - - - 2 - - 3 - - 3 - - - 3 4 4 2 1 1 1 1 1 1 1 1 1 1 1 1 1 1 1 1 1	1 157 1 5 1 17 4 3 27 4 2 55 15 7 45 13 1 16 25 10 52 1 1 3 9 1 1 6 6 2 1 1 1 1 1 1 1 1 1 1 1 1 1 1 1

22 SCAD: 2012-13 FACT BOOK 23 SCAD: 2012-13 FACT BOOK

1 A Brief History 2 SCAD Facts 4 Accreditation 11 Faculty and Class Size The SCAD Museum of Art is a premier contemporary art muse established expressly to elevate art and design education for SCAD students and art enthusiasts arour the world. With new galleries and classrooms, a 250-seat theater, a terrace and outdoor projection screen, state-of-the-art storage facilities for paintings, works on paper and textiles, a museum café and gift shop as well as a 12-foot-long orientation touch pad, the museum demonstrates the vision and attention to detail for which SCAD is known. Since its opening in Fall 2011, the museum has welcomed an estimated 50,000 visitors and has hosted numerous engaging exhibitions and major installations, including shows featuring work by Kehinde Wiley, Liza Lou and Bill Viola, as well as Little Black Dress, a major fashion retrospective guest-curated by fashion legend and SCAD trustee Dr. André Leon Talley.

CAMPUS AND RESIDENCE LIFE

Residence Halls

				, (, / 3	Š			/ 3	ş				18 CC
Amenities	ر (411.	Bar.	Bo	O A VIIIA	For The Hive	Swh House 600.	, 21500 000 000 000 000 000 000 000 000 000	Pul.	Sori Sori	The House	Jerrace Ture	Tur. House A.	100 Hour
Capacity	150	60	288	384	482	44	90	406	62	358	408	220	861	354
Coed	Х	X	X	X	X	Х	X	X		Х	X	X	X	X
Women only									Х					
Dining hall								Х		Х			Х	Х
Upper-class students only	Х	Х	Х	Х		Х		Х	Х		Х			Х
Air-conditioned	Х	Х	Х	Х	Х	Х	Х	Х	Х	Х	Х	Х	Х	Х
Double occupancy	Х				X ³			Х		X ³	X ³	X ³		Х
Apartment-style	Х	Х	Х	Х		Х	Х		Х		Х			
Private bath	Х	Х	Х	Х	Х	Х	Х	Х	Х	Х	Х	Х	Х	Х
Kitchen with cooking facilities	Х	Х	Х	Х		Х	Х		Х		Х			
Local telephone service	Х		Х	Х	Х	Х	Х	Х	Х	Х		Х	Х	Х
Local cable TV service	Х	Х	Х	Х	Х	Х	Х	Х	Х	Х	Х	Х	Х	Х
In-room Internet access	Х	Х	Х	Х	Х	Х	Х	X	Х	Х	Х	Х	Х	Х
Non-smoking facility	Х	Х	Х	Х	Х	Х	Х	X	Х	Х	Х	Х	Х	Х
Drafting table and stool		Х	Х	Х	Х	Х		X	Х	Х	Х	Х	Х	Х
Study rooms	Х							Х						
Long twin-size beds	Х	Х	Х	Х	Х	Х	Х	Х	Х	Х	Х	Х	Х	Х
Elevator service	Х	Х					Х	Х	Х	Х			Х	
Coin-operated laundry facilities	Х	X ⁴	Х	Х	Х	Х	X ⁴	Х	Х	Х	Х	Х	Х	X
Vending machines	Х		Х	Х	Х	Х		Х	Х	Х		Х	Х	Х
On-site convenience store													Х	
Game room	Х		Х		Х					Х				
Fitness center	Х						Х	Х		Х			Х	
Swimming pool					Х		Х			Х		Х		
Limited on-site parking		X	Х	Х	X			Х		Х	Х	Х		X
Limited street parking	X					X			X					

¹SCAD Atlanta residence hall, ²SCAD Hong Kong residence hall, ³Mix of double and triple occupancy, ⁴No-charge facility

Fall 2012—Residence Hall Occupancy

25

Total number of freshmen: 1,521; Total number of students: 3,909



CAMPUS AND RESIDENCE LIFE

Library Resources

Resources	Jen Library	ACA Library	Lacoste Library	Hong Kong Library
Volumes (books and bound periodicals)	148,735	66,481	4,931	12,131
Audio-visual materials	3,984	1,363	44	400
Serial subscriptions	970	220	4	150
E-books (available through all libraries)		66,	070	
E-journals (available through all libraries)		29,	367	
Online subscription databases (available the	rough all libraries	s) 2	7	

Visual Resources Center

Resources	2012	2011	2010	2009	2008
Slide Collection	446,520	446,520	446,520	446,520	446,520
Digital Images	128,500	118,000	105,000	86,000	55,569

Athletics

NAIA Athletics	Intercollegiate	Student Recreation	Intramural
Men's and Women's	Men's and Women's	Biking	Baggo
Cross Country	Cross Country	Bowling	Basketball
Golf	Equestrian	Camping	Dodgeball
Soccer	Golf	Kayaking	Flag Football
Swimming	Lacrosse	Paintball	Indoor Soccer
Tennis	Soccer	Snow Skiing	Kickball
	Swimming		Outdoor Soccer
	Tennis		Softball
	Track and Field		Tennis
			Ultimate Frisbee
			Sand Volleyball
			Volleyball

CAMPUS AND RESIDENCE LIFE

Student Organizations Atlanta H Hong Kong S Savannah

Organizations Related to Academic Programs 3rd Act S

Ad Club (A) AIGA (A) (S)

All Arts Initiative S

American Institute of Architecture Students S

American Society of Heating,

Refrigerating and Air Conditioning Engineers S

Art History Society (A) (S)

Ceramics Club S

City Lab S

Comic Phonebook S Concept Art Club S

Contemporary Animation Society (A) (S)

Digital Graffiti Club S

Digital Media Club S Fashion Buzz S

Fashion Haus 🗛

Fashion Illustration Club S

FASM Co-op (A) Fibers Force S

Furniture Design Club S

Game Development Network S Graduate Fashion Association (A)

Graphic Design Club

Illustration Club S

Industrial Designers Society of America S CARIBSA (Caribbean Student iDo (Interior Design Organization) 🗛 S

Jewelry and Objects Student Association S Chinese Student Association S

MOME Love S

Oglethorpe Chapter S Production Club (A)

Professional Audio Student

Organization (PASO) S

Photography Club 🕕 Storyboarding Club S

Scripted S

Sculpture Forum S Sequential Art Society S

Showrunners (A) Society of Collegiate Journalists (A) (S) Society of Scientific Illustrators S

Student Art Managers S Student Preservation Association S

Tau Sigma Delta S The Pitch Society S

USITT SCAD Student Chapter S VEC (Visual Effects Club)

Web Development, Design, and Online Marketing S

Write Club S

Community Service

Animal Rights Group S Breaking the Cycle S SCAD Relay for Life S

Religious

Christian Fellowship Club 🕕 Engage 🙆

Hillel S

The Porch (Christian Student Fellowship) Reformed University Fellowship S

Intercultural

Black Student Association S Association) (S)

Gender Equality Now S

Intercultural Student Association S Japanese Student Association (JSA) (S) Korean Student Association (KSA)

LASA (Latin Americans at SCAD Atlanta) 🗛 Queers and Allies S

SCAD Indian Students Association S UNI International Club

Special Interest

Animanga Club 🕕 Bon Appétit 🕕 Buz Ultimate Frisbee S Choreo Dance Community A

CosPlay Costuming Club S Expressions Dance Club S

F in Funny Improv Club S Gamers' Guild A H S

Game Time (Athletics) Humans vs. Zombies S Mixed Martial Arts 🙆

Motion Eventually Takes Over Forever S Multi-music Club

NExT (New Entrepreneurs for Tomorrow)

Peer Educators (A) Poets with Passion (A) SCAD Circus S

SCAD Drumline S

SCAD Freethinkers S SCAD Green Initiative (A) SCAD in the Wild 1

SCAD Lifegroup S SCAD Mouseketeers S

SCAD Pokemon Peach League S SCAD Student Veterans S

SCAD Students for Life "Pro-Life" S


Soccer Club Student Activities Council (A)

Swing Dance Club S Travel Hong Kong 🕕 Volleyball Club 🕕

Student Media

Connector (A) SCAD District S SCAD Radio (A) (S)

SCAN (A)



COMPLETION AND PERSISTENCE

1 A Brief History

- 2 SCAD Facts
- 4 Accreditation
- 6 Board Members9 Tuition and Financial Assistance
- 11 Faculty and Class Size
- 10 0 000
- 12 Degrees Offered
- 14 Admission
- 16 Enrollment21 Demographics
- 25 Campus and Residence Life
- 30-Completion and Persistence
- 32 Career and Alumni Success
- 35 Facilities

Degrees and Certificates Conferred by Major

First Major	2011-12	2010-11	2009-10	2008-09	2007-08
Accessory Design	11	8	4	2	-
Advertising*1	82	101	100	74	70
Animation*	174	193	164	166	132
Architectural History	5	8	4	2	4
Architecture	149	167	161	168	154
Art (ACA)	-	-	1	7	7
Art History	14	19	18	32	12
Arts Administration	40	10	15	5	
Cinema Studies	9	1	2	1	-
Commercial Photography	=	6	2	5	-
Computer Animation*	=	-	2	7	1
Computer Art	-	-	-	-	5
Design for Sustainability	5	5	2	-	-
Design Management	24	16	6	7	-
Digital Media*	7	6	5	4	-
Digital Photography	8	14	14	12	-
Documentary Photography	-	1	1	1	-
Dramatic Writing	19	18	9	1	-
Equestrian Studies	3	2	-		_
Fashion	125	109	119	108	109
Fashion Marketing and Management	55	43	15	1	-
Fibers	58	60	54	 54	41
Film and Television	142	151	169	168	141
Furniture Design ⁵	20	20	14	20	24
Graphic Design*	233	223	219	213	174
Historic Preservation	<u>233</u> 	<u>223</u> 61	59	213 46	64
Illustration*	158	168	142	129	92
			10	9	
Illustration Design	<u>3</u> 90	9 71		<u>9</u> 82	5
Industrial Design		71	86		65
Interactive Design and Game Development	100	95	86	81	67
Interior Design	139	127	121	91	89
International Preservation	2	1	-	-	-
Jewelry and Objects ⁴	36	20	20	24	28
Luxury and Fashion Management	18	13	4		-
Motion Media Design ²	66	76	61	52	44
Painting*	79	60	84	71	68
Performing Arts	46	40	36	27	22
Photography	138	171	147	137	159
Printmaking*	8	14	8	5	1
Production Design	30	31	17	17	8
Sculpture*	9	14	12	6	1
Sequential Art	94	96	86	109	92
Service Design	3	8	-	-	-
Sound Design	44	43	55	56	38
Teaching Art	17	14	6	10	2
Teaching Drama	3	2	-	-	-
Television Producing	6	3	-	-	-
Urban Design	5	11	4	13	2
Video/Film	-	-	-	3	-
Visual Communication	43	29	21	15	_
Visual Effects	49	53	56	65	64
Writing ³	32	29	20	8	-

^{*}In 2006, the Atlanta College of Art integrated into SCAD, and those majors have been combined with current SCAD programs.

COMPLETION AND PERSISTENCE

Degrees and Certificates Conferred by Type

	2011-12	2010-11	2009-10	2008-09	2007-08
Undergraduate Certificate: Digital Publishing	9	3	6	5	3
Bachelor of Arts	59	40	26	18	50
Bachelor of Fine Arts	1,619	1665	1,583	1,550	1,355
Professional Master of Architecture	71	80	77	75	68
Post-professional Master of Architecture	5	12	7	15	7
Master of Arts	337	330	291	225	189
Master of Arts in Teaching	20	16	6	10	2
Master of Fine Arts	329	285	236	217	197
Master of Urban Design	3	3	1	3	2
Graduate Certificate: Digital Publishing	1	1	1	-	-
Graduate Certificate: Historic Preservation	2	3	6	1	3
Graduate Certificate: Interactive Design	-	2	1	1	1
Total Degrees and Certificates Conferred	2,455	2,440	2,241	2,120	1,877

Six-year Persistence of First-time, Full-time, Degree-seeking Freshman Students

First Quarter Enrolled	Cohort Total	Persistence
Fall 2002	1,048	68%
Fall 2003	1,018	69%
Fall 2004	1,291	69%
Fall 2005	1,396	65%
Fall 2006	1,465	67%

30 SCAD: 2012–13 FACT BOOK **31** SCAD: 2012–13 FACT BOOK

¹ In 2009, advertising design was renamed "advertising."

² In 2009, broadcast design and motion graphics was renamed "motion media design."

³ In 2007, contemporary writing was renamed "professional writing" and in 2009, was renamed "writing."

⁴ In 2011, metals and jewelry was renamed "jewelry and objects."

⁵ In 2011, furniture was renamed "furniture design."

CAREER AND ALUMNI SUCCESS

- 1 A Brief History
- 2 SCAD Facts
- 4 Accreditation
- 6 Board Members 9 Tuition and Financial Assistance
- 11 Faculty and Class Size
- 12 Degrees Offered
- 14 Admission
- 16 Enrollment 21 Demographics
- 25 Campus and Residence Life
- 28 Completion and Persistence
- 32—Career and Alumni Success
- 35 Facilities

Geographic Demographics of Active Alumni

United States Residency Distribution (23,905)

South	th North West		North			Midwest		Other	
Georgia	7200	New York	1564	California	1468	Illinois	579	Puerto Rico	59
Florida	1825	Maryland	597	Colorado	288	Ohio	435	Guam	1
N. Carolina	1117	Pennsylvania	589	Washington	250	Michigan	320	Virgin Islands	11
Texas	948	New Jersey	576	Oregon	174	Indiana	194	Military	8
Virginia	937	Massachussetts	470	Arizona	97	Missouri	189		
S. Carolina	860	Connecticut	324	Nevada	63	Minnesota	151		
Tennessee	422	New Hampshire	123	New Mexico	56	Wisconsin	143		
Alabama	325	Vermont	113	Utah	50	Oklahoma	91		
Louisiana	254	Washington, D.C.	105	Hawaii	30	Kansas	89		
Kentucky	209	Maine	84	Wyoming	20	Iowa	48		
Mississippi	109	Rhode Island	74	Alaska	17	Nebraska	33		
Arkansas	87	Delaware	39	Idaho	15	N. Dakota	9		
West Virginia	50			Montana	14	S. Dakota	2		

International Residency Distribution (825)

Africa		Asia		Europe		Latin America and the Caribbean	
Botswana	1	Bahrain	2	Andorra	1	Anguilla	2
Ghana	1	China	23	Austria	3	Antigua and Barbuda	3
Egypt	2	Hong Kong	21	Belgium	4	Argentina	3
Kenya	7	India	28	Bulgaria	2	Aruba	1
Libya	2	Indonesia	13	Croatia	2	Bahamas	27
Mauritius	2	Israel	1	Czech Republic	1	Barbados	7
Nigeria	1	Japan	53	Finland	2	Belize	1_
Tanzania	2	Kuwait	2	France	10	Bolivia	1
Uganda	1	Lebanon	3	Germany	30	Brazil	11
Zambia	1	Malaysia	21	Iceland	3	Cayman Islands	5
Zimbabwe	1	Oman	1	Ireland	2	Chile	2
Total	21	Pakistan	5	Italy	6	Colombia	11
		Philippines	3	Luxembourg	2	Costa Rica	11
North America		Qatar	2	Netherlands	4	Curação	1
Bermuda	18	Saudi Arabia	5	Norway	3	Dominican Republic	2
Canada	38	Singapore	12	Poland	2	Ecuador	17
Total	56	South Korea	58	Romania	2	El Salvador	11
		Taiwan	69	Russian Federation	1	Guatemala	8
Oceania		Thailand	80	Spain	9	Honduras	3
Australia	7	Turkmenistan	1	Sweden	12	Jamaica	10
New Zealand	3	United Arab Emirates	7	Switzerland	5	Mexico	23
Total	10	Vietnam	1	Turkey	10	Panama	11
		Total	411	United Kingdom	31	St. Vincent and Grenadines	1
				Total	147	Trinidad and Tobago	6
						Uruguay	1
						Virgin Islands (British)	1

Total

180

CAREER AND ALUMNI SUCCESS

Top Employers

Abercrombie & Fitch	Disney	Kids II	P&G
Adobe	DraftFCB	Kiz Toys, Inc.	Pixar
Adidas	DreamWorks	Kohler	Product Ventures
Allure Energy	Electrolux	Kohl's	Psyop
American Eagle Outfitters	Fisher-Price	Leo Burnett	Ralph Lauren
American Greetings	Fossil	Laika	Razorfish
Apple	Fox Entertainment Group	Lilly Pulitzer	Reebok
Arnold Worldwide	frog	Loloi Rugs	R/GA
ASD	GAP	LF USA, Inc.	Rhythm & Hues
BCBGMAXAZRIAGROUP	Gensler	LucasArts	RTKL
Belk	Goodby Silverstein &	Macy's	Saatchi & Saatchi
Blizzard Entertainment	Partners	Mattel	Sears Holding Co.
Blue Sky	Google	Martha Stewart	Shaw Industries
Buck	Grey Worldwide	Michael Kors	SmithGroupJJR
Callison	Gulfstream	Microsoft	SOM (Skidmore, Owings &
Carter's	Digital Kitchen	Milliken	Merrill, LLP)
Cartoon Network	Hallmark	Mohawk	Studio O+A
Central Intelligence Agency	HDR (Hirsch Bedner	Mullen	Tai Ping Carpets
Coach	Associates)	National Geographic	The Mill
Chico's	HKS, Inc.	NBBJ	Target
Condé Nast	HOK (Hellmuth, Obata,	Newell Rubbermaid	Time, Inc.
Cooper Carry	Kassabaum)	Nike	Turner Broadcasting
Crispin Porter + Bogusky	Husqvarna	Nordstrom	Turner Duckworth
DDB	IDEO	Net-a-Porter	Urban Outfitters
Digital Domain	JCB	Ogilvy & Mather	Valdese Weavers
Digital Kitchen	JCPenney	Perkins + Will	Zynga

Alumni Chapters and Online Groups

Chapters	Twitter	Facebook	
Atlanta, Georgia	@SCADAlumniAssoc	Atlanta, Georgia	Los Angeles, California
Hong Kong		Austin, Texas	Miami, Florida
New York, New York	LinkedIn	Caribbean	New England
Savannah, Georgia	Alumni Asscociation	Charlotte, North Carolina	New Orleans, Louisiana
	Fashion Alumni	Charleston, South Carolina	Northwest Florida
Clubs		Chicago, Illinois	New York City
Charlotte, North Carolina	Blogs	Dallas, Texas	Photography Alumni
	scadcass.tumblr.com	Washington, D.C.	Portland style
Groups		Denver, Colorado	Savannah, Georgia
Denver, Colorado		Detroit, Michigan	San Francisco, Bay Area
Jacksonville, Florida		Lacoste, France	Seattle, Washington
Taiwan		Houston, Texas	Tampa Bay, Florida
		Kansas City, Kansas	

32 SCAD: 2012-13 FACT BOOK 33 SCAD: 2012-13 FACT BOOK



Atlanta

ACA Sculpture Studio and Residence Hall of SCAD SCAD Atlanta

Leased: 2005

Spring House 1470 Spring St.

Leased: 2005

Built: 1967

Built: 1956

1600 Peachtree St. N.E.

Size: 312,000 square feet

Size: 99,700 square feet

1280 Peachtree St. N.E.

Built: 2004

Designed by: Renzo Piano

Size: 84,200 square feet

Leased: 2006

Dewberry Gallery 1545 Peachtree St.

Size: 1,120 square feet Leased: 2010

Digital Media Center 1611 W. Peachtree St.

Built: 1953

Size: 62,000 square feet

Leased: 2008

Huntington House 32 Huntington Road

Built: 1931

Size: 4,157 square feet

Leased: 2009

Ivy Hall 179 Ponce de Leon Ave.

Built: 1883

Style: Victorian Queen Anne

Built for: Edward C. Peters

Designed by: Gottfried L. Norrman

Size: 7,000 square feet

Donated: 2007 by

S.D.H. Investment Corp.

Hong Kong

Hong Kong Gold Coast Residences

1 Castle Peak Road

Size: 26,850 square feet Leased: 2012 (partial area)

SCAD Hong Kong 292 Tai Po Road

Built: 1960

Size: 81,247 square feet

Leased: 2009

Lacoste

Boulangerie Rue du Four Built: 1780 Size: 1.518 square feet

Acquired: 2002

Café des Artistes Rue St. Trophime

Built: 16th century; additions in 19th century

Size: 2,454 square feet Acquired: 2003

Computer Lab Rue de la Frescado Built: 19th century Size: 538 square feet

Acquired: 2002

Galerie Pfriem and Boutique

Rue St. Trophime Built: Front in 1656; back in 19th century

Size: 1,184 square feet Acquired: 2002

Goat Garage Rue de la Frescado

Built: 18th century Size: 172 square feet Acquired: 2002

Library Annex Rue du Four Built: 1667

Size: 904 square feet Acquired: 2002

Maison Basse Chemin du Maison Basse Built: 13th-19th centuries Size: 15,616 square feet Acquired: 2002

Maison Cedres Chemin du Parc Built: 1890

Size: 570 square feet Acquired: 2002

Maison Daniel and Caves Rue de la Frescado Built: 17th century Size: 1,539 square feet

Maison Daniel Atelier Rue de la Frescado Built: 17th century Size: 344 square feet Acquired: 2002

Acquired: 2002

Maison Devileneuve Rue de la Frescado Built: 18th century Size: 1,399 square feet Leased: 2002

Maison Forte Chemin du Parc Built: 11th century Size: 1,130 square feet Acquired: 2002

Maison Fortune Rue du Four Built: 1629 Size: 2,422 square feet Acquired: 2002

Maison Murier Rue St. Trophime Built: 1807 Size: 1,873 square feet Acquired: 2002

Maison Olivier Lower and Galeries de l'Olivier Rue St. Trophime Built: 1577

Size: 1,830 square feet Acquired: 2002

Maison Olivier Upper Rue St. Trophime Built: 17th century Size: 344 square feet Acquired: 2002

Maison Omelette Rue du Four Built: 1636 Size: 215 square feet Acquired: 2002

Maison 79 Rue St. Trophime

Built: 12th century; additions in 17th and 18th centuries and 2010 Size: 4.370 square feet

Acquired: 2002

Maison Renard Rue du Four Built: 19th century Size: 1,572 square feet Acquired: 2002

Maison Riera Rue Basse Built: 16th century; additions

in 20th century Size: 861 square feet Acquired: 2002

FACILITIES

Lacoste continued

Olive Presse Cave Rue du Four Built: 1665 Size: 334 square feet Acquired: 2002

Pfriem House Rue du Four Built: 1636

Size: 1,184 square feet Acquired: 2002

Photography Upper Rue St. Trophime Built: Back in 16th century; front in

Size: 1.071 square feet

Acquired: 2002

Pitot Cave Rue de la Frescado

Built: 19th century Size: 172 square feet

Acquired: 2002

Pitot Complex Rue de la Frescado Built: 19th century Size: 3,326 square feet

Acquired: 2002

Acquired: 2002

Printmaking and Photography Studio Rue St. Trophime

Built: 18th century; additions in 20th century

Size: 1,507 square feet

Built: 18th century Size: 129 square feet Acquired: 2002

Renard Lounge

Rue du Four

Residence du SCAD Rue Basse

Built: 16th century; additions

in 19th century Size: 2,637 square feet Acquired: 2003

Studio 1

Rue de la Frescado

Built: 18th century; additions in 20th century

Size: 861 square feet Acquired: 2002

Studio 2 Rue St. Trophime

Built: 12th century; additions

in 18th century Size: 1,437 square feet Acquired: 2002

Studio 3 and 4 Rue du Four

Built: 17th century; additions

in 18th century Size: 2,088 square feet

Acquired: 2002

36 SCAD: 2012-13 FACT BOOK 37 SCAD: 2012-13 FACT BOOK

Savannah

Adler Hall Barnard Village Boundary Village 532 Indian St. 3121 Barnard St. 701 W. Jones St. Built: 1920 Built: 2007 Built: 2004 Style: Concrete block warehouse Style: Wood framed multi-unit Style: Modern Size: 40,000 square feet Designed by: Stewart Aiken & dwelling Leased: 2005 Size: 95,914 square feet Dawson Wissmach Architects Leased: 2007 Size: 91,594 square feet Alexander Hall Leased: 2004 668 Indian St. **Bell House** Built: 1945 339 Barnard St. Boundary Village Annex Style: Modern Built: 1850 704 W. Jones St. Size: 50,370 square feet Built: 2006 Style: Carriage house Purchased: 1996 Size: 30,764 square feet Size: 1,020 square feet Donated: 1988 Leased: 2006 Alice House 455 Montgomery St. Bergen Hall **Bradley Hall** Built: 2007 101 Martin Luther King Jr. Blvd. 115 E. York St. Style: Multi-family apartment Built: 1926 Built: 1906 Size: 5,400 square feet Style: 20th-century Style: Mediterranean Leased: 2009 Size: 55,837 square feet Designed by: Cletus Bergen Size: 41,950 square feet Leased: 2006 Anderson Hall Purchased: 1990 412 E. Anderson St. Charlton Hall Built: 1896 Bobbie's Diner 201 W. Charlton St. Style: Amalgam of Classical 1402 Habersham St. Built: 1854 and Colonial Revival Built: 1952 Style: Victorian townhouse Designed by: Gottfried L. Norrman Style: 1950s-style diner Built for: Celia M. Solomons Size: 20,392 square feet Size: 982 square feet Size: 6,240 square feet Purchased: 1988 Purchased: 1989 Purchased: 1988 Arnold Hall **Boundary Hall** Clarence Thomas Center 1810 Bull St. 415 W. Boundary St. for Historic Preservation Built: 1920 Built: 1920 439 E. Broad St. Built: 1908 Style: Georgian Revival Style: Freight warehouse for the Size: 79,369 square feet Central of Georgia Railroad complex Style: Greek Revival Purchased: 2005 Size: 15,000 square feet Size: 10,807 square feet

Leased: 2000

Purchased: 2003

FACILITIES

Savannah continued

Clinard Hall	Eckburg Hall	Ex Libris
618 Drayton St.	115 W. Henry St.	228 Martin Luther King Jr. Blvd.
Built: 1872	Built: 1892	Built: 1903
Style: Italianate townhouse	Style: Queen Anne Revival	Style: Turn-of-the-century mercantile
Size: 4,647 square feet	Designed by: Gottfried L. Norrman	design
Purchased: 2002	Size: 28,295 square feet	Built for: James C. Slater
	Purchased: 1986	Size: 24,060 square feet
Club SCAD		Purchased: 1991
201 Barnard St.	Eichberg Hall	
Built: 1937	229 Martin Luther King Jr. Blvd.	Fahm Hall
Style: Automotive dealership	Built: 1887	1 North Fahm St.
Designed by: Cletus Bergen	Style: Romanesque	Built: 1970
Size: 8,332 square feet	Designed by: Alfred S. Eichberg and	Style: One-story 20th-century
Purchased: 1990	Calvin Fay	modern
	Size: 48,658 square feet	Leased: 2001
Corbin Hall	Purchased: 1991	Size: 13,562 square feet
600 E. Broughton St.		
Built: 1839	Eichberg Hall Extension-South Shed	Forsyth House
Style: Colonial cottage	229 Martin Luther King Jr. Blvd.	715 Barnard St.
Size: 2,998 square feet	Built: 1859	Built: c. 1913
Donated: 1995 by Savannah Gas	Style: Railroad freight warehouse	Style: Wood Victorian
Company	sheds	Size: 8,800 square feet
	Size: 46,718 square feet	Purchased: 2000
Crites Hall	Purchased: 1988	
217 Martin Luther King, Jr. Blvd.		Granite Hall
Built: 1908	Evans Hall	126 E. Gaston St.
Style: Neo-classical Revival; originally	212 W. Hall St.	Built: 1880
Kahn & Co. Linen Distributor	Built: 1890	Style: Italianate
Size: 39,740 square feet	Style: Victorian	Size: 9,473 square feet
Leased: 2000	Size: 7,227 square feet	Purchased: 2006
	Purchased: 2005	
D at The Hive		Gryphon
121 W. Boundary St.	Evans Hall Carriage House	337 Bull St.
Built: 1962 (main building)	212 W. Hall St.	Built: 1912
Style: 20th-century modern	Built: 1890	Style: Masonic temple of eclectic
Size: 77,187 square feet	Style: Victorian	style
Purchased: 1997	Size: 1,000 square feet	Size: 2,500 square feet
	Purchased: 2005	Leased: 1986

38 SCAD: 2012-13 FACT BOOK **39** SCAD: 2012-13 FACT BOOK

Savannah continued

Industrial Design

3116 Montgomery St.

Built: 1953

Style: Tilt up concrete warehouse

Size: 42,000 square feet

Purchased: 2002

Gulfstream Center for Furniture and

Habersham Hall 235 Habersham St. Built: 1887

Style: Moorish Revival Designed by: Harry P. and Kenneth

McDonald

Size: 11,000 square feet Purchased: 1989

Hamilton Hall 522 Indian St. Built: 1894

Style: Power station and warehouse Size: 50,293 square feet

Purchased: 1991

Built: 1960

Hamilton Hall Annex 528 Indian St.

Style: Masonry and brick Size: 7,500 square feet

Purchased: 1995

Harris Hall 26 W. Harris St. Built: 1840

Style: Two-story masonry and brick

Size: 6,160 square feet Purchased: 1983 Huntingdon Hall 216 E. Huntingdon St.

Built: 1890 Style: Italianate carriage house

Size: 1,074 square feet
Purchased: 1995

Jen Library

201 E. Broughton St.

Built: 1925

Style: 20th-century modern Size: 84,750 square feet Purchased: 1996

Keys Hall 516 Abercorn St.

Built: 1870

Style: Italianate
Designed by: Henrik Wallin
and Edwin Young

Size: 19,351 square feet
Purchased: 1995

Kiah Hall

227 Martin Luther King Jr. Blvd.

Built: 1856

Style: Two-story Greek revival
Designed by: Augustus Schwaab
Size: 17,118 square feet

Lai Wa Hall 622 Drayton St. Built: 1877

Purchased: 1992

Style: Classical

Size: 16,968 square feet Purchased: 2002 Lathrop Warehouse 102 E. Lathrop Ave.

Built: 1957

Size: 45,122 square feet

Leased: 2009

Lucas Theatre 32 Abercorn St.

Built: 1921

Built for: John Lubs

Style: Greek Revival, Adams-inspired, Art Deco and Neoclassical styles Size: 86,000 square feet

Magnolia Hall 507 Whitaker St.

Leased: 2002

Built: 1878

Style: Second Empire

Designed by: New York architect

Abraham J. Snedeker Size: 7,850 square feet Purchased: 2005

Montgomery Hall 3515 Montgomery St.

Built: Late 1896 Style: Commercial Size: 128,573 square feet Purchased: 1998

Montgomery Parking Garage 3515 Montgomery St.

Built: 2012

FACILITIES

Savannah continued

Morris Hall
2 and 4 E. Jones St.
Built: 1853

Style: Italianate brick and stucco Design attributed to: John S. Norris

Size: 13,783 square feet Purchased: 1988

Norris Hall

548 E. Broughton St.

Built: 1858

Style: Restrained Greek revival Designed by: John Norris Size: 14.486 square feet

Size: 14,486 squa Purchased: 1989

Oglethorpe House 201 W. Oglethorpe Ave.

Built: 1966

Style: 20th-century modern Size: 88,007 square feet

Purchased: 1990

Old Arch Hall 235 W. Boundary St.

Built: Circa 1960 Style: Storefront and studio space

constructed within 1850's railroad viaduct with Greek Revial influence

Size: 4,407 square feet Leased: 2002

Pei Ling Chan Gallery 324 Martin Luther King Jr. Blvd.

Built: Gallery 1919
Style: Masonry and brick
Size: 4,158 square feet
Purchased: 1989

Pei Ling Chan Garden for the Arts and Afifi Amphitheatre

324 Martin Luther King Jr. Blvd.

Built: 1996 Size: 1,367 square feet

Pepe Hall 212 W. Taylor St.

Built: 1906

Style: Mediterranean Revival Designed by: Gottfried L. Norrman

Size: 20,500 square feet Purchased: 1988

Physical Resources 22 E. Lathrop Avenue

Built: 1951 Style: Modern

Size: 38,936 square feet Purchased: 1998

Pinnacle Gallery 320 E. Liberty St.

Built: 1895 Style: Victorian Built for: John Lubs Size: 8,749 square feet

Purchased: 1993

Poetter Hall 342 Bull St. Built: 1892

Style: Romanesque Revival Designed by: William Gibbons

Preston

Size: 36,248 square feet Purchased: 1979 Propes Hall 15 Drayton St.

Built: 1895

Style: Renaissance Revival
Designed by: Gottfried L. Norrman

Size: 17,400 square feet Purchased: 1993

Pulaski House 328 Barnard St.

Built: 1880

Style: 19th-century hotel Size: 15,372 square feet

Purchased: 1995 (leased from 1986).

Ronald C. Waranch Equestrian Center

Hwy. 17, South Carolina Built: 2006

Style: Heavy timbered pole barn

Size: 19.666 sa. ft

Designed by: Dawson Wissmach

Architects

Scottish Rite Building

341 Bull St. Built: 1913

Style: Masonic temple of eclectic

style

Size: 3,344 square feet

Leased: 1986

SCAD Museum of Art 229 Martin Luther King Jr. Blvd.

Built: 1856

Style: Contemporary adaptation of

1853 railroad warehouse Size: 65,000 square feet

40 SCAD: 2012-13 FACT BOOK **41** SCAD: 2012-13 FACT BOOK

Savannah continued

Smithfield Cottage 118 W. Hall St

Built: 1888

Style: Queen Anne

Designed by: Alfred Eichberg Size: 6,446 square feet

Purchased: 2003

Streamliner Diner

120 W. Henry St.

Built: 1938 Style: Art Deco

Size: 945 square feet Purchased: 1989

Student Center

120 Montgomery St.

Built: 1909

Style: Moorish Revival (former

synagogue)

Designed by: Hyman Witcover Size: 28,834 square feet

Purchased: 2003

The Terrace I

141 E. 61 St. and 141 E. 62 St.

Size: 46,686 square feet

Leased: 2009

The Terrace II

4414 and 4634 Abercorn St.

Size: 99,931 square feet

Leased: 2009

Trustees Theater 216 E. Broughton St.

Built: 1946

Style: Late Art Deco

Designed by: Howell & Tucker

Size: 16,240 square feet

Purchased: 1989

Turner House

302 W. Boundary St.

Built: 2001

Style: Italianate

Designed by: Stewart W. Aiken

Size: 196,000 square feet

Turner House Annex

224 W. Boundary St.

Style: 20th-century modern Size: 81,457 square feet

Leased: 2004

W at The Hive

231 W. Boundary St.

Built: 1972

Style: 20th-century modern

Designed by: William W. Bond Jr.

Size: 90,405 square feet

Purchased: 1996

Wallin Hall

312 E. 37th St.

Built: 1912

Style: Two-story Prairie style

Designed by: Henrik Wallin and

Edwin Young

Size: 25,887 square feet Purchased: 1988

